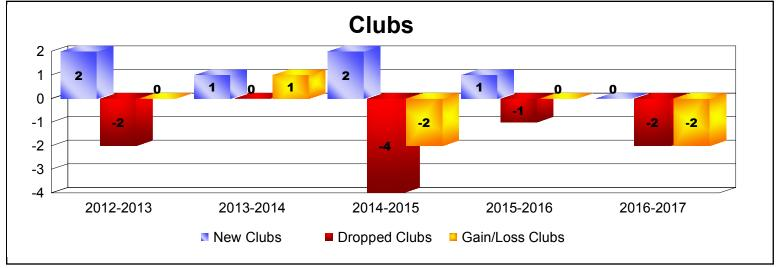
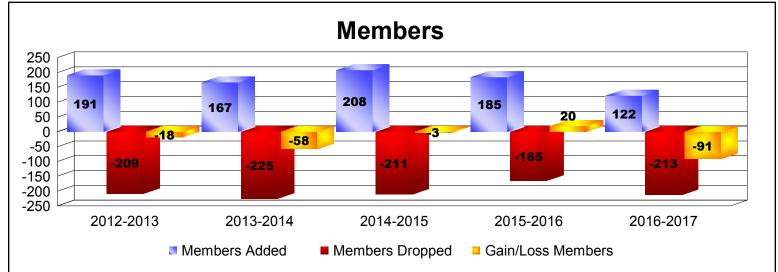
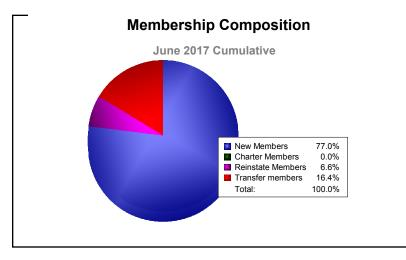
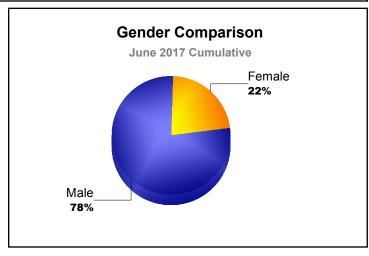
District 103IW As of June 2017 Cumulative

Year	New Clubs	Dropped Clubs	Gain/ Loss Clubs	New Members	Charter Members	Reinstate Members	Transfer Members	Total Member Added	Total Members Dropped	Gain/ Loss Members
2012-2013	2	-2	0	118	46	5	22	191	-209	-18
2013-2014	1	0	1	116	20	6	25	167	-225	-58
2014-2015	2	-4	-2	134	43	5	26	208	-211	-3
2015-2016	1	-1	0	140	21	5	19	185	-165	20
2016-2017	0	-2	-2	94	0	8	20	122	-213	-91
Average	1	-2	-1	120	26	6	22	175	-205	-30









MBR0065 Page 1 of 1 7/21/2017 12:49:22PM